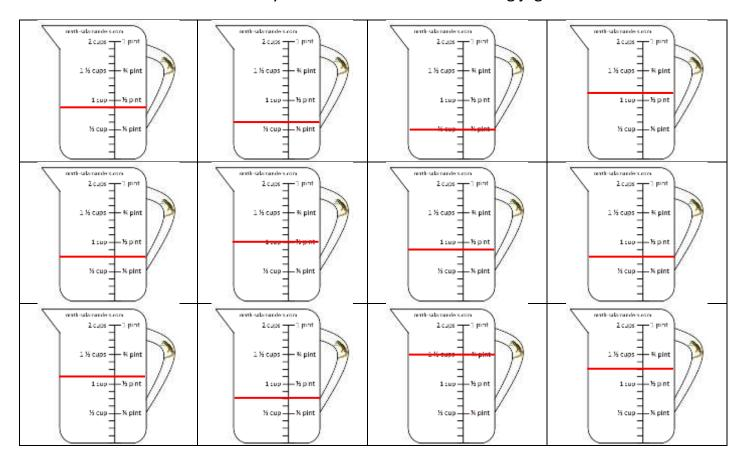
Name Date

CREATING LINE PLOTS SHEET 5:2

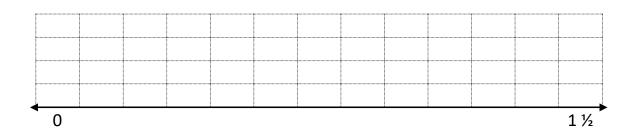
- Tyger is testing some muffin recipes.
- Each recipe uses a different amount of flour.
- The amounts are shown by the red lines on the measuring jugs.







- Complete the numbered scale at the bottom of the line plot, showing the fractions in their simplest form.
- Draw a line plot to show the different amounts of flour needed in the muffin recipes.

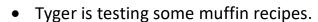


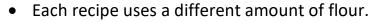
Cups of flour used in muffin recipes

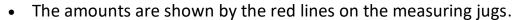


Name Date

CREATING LINE PLOTS SHEET 5:2 ANSWERS

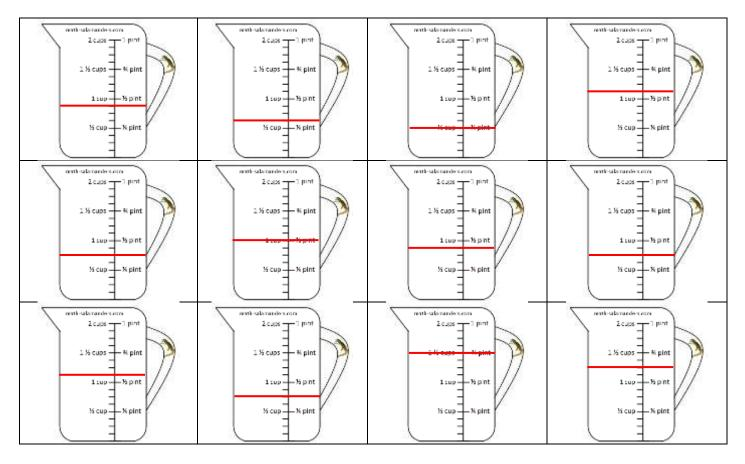




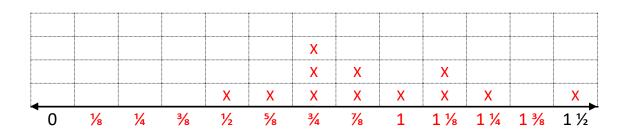








- Complete the numbered scale at the bottom of the line plot, showing the fractions in their simplest form.
- Draw a line plot to show the different amounts of flour needed in the muffin recipes.



Cups of flour used in muffin recipes

