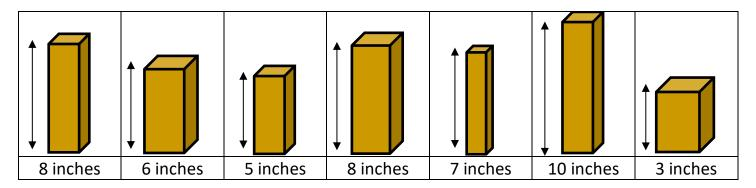
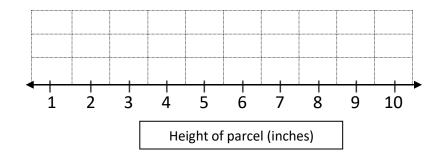


## **CREATING LINE PLOTS SHEET 2:3**

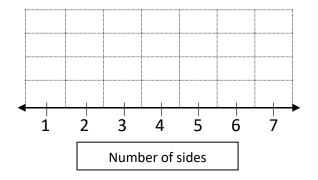
1) Create a line plot showing the height of the 7 parcels.





2) Create a line plot for the number of sides each shape has.



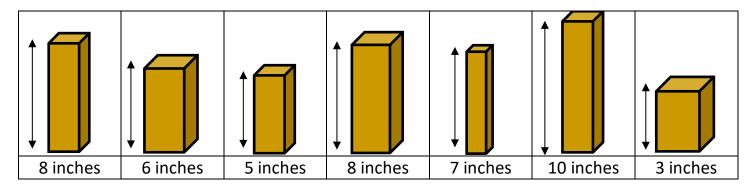


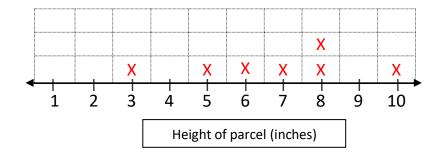




## **CREATING LINE PLOTS SHEET 2:3 ANSWERS**

1) Create a line plot showing the height of the 7 parcels.





2) Create a line plot for the number of sides each shape has.



