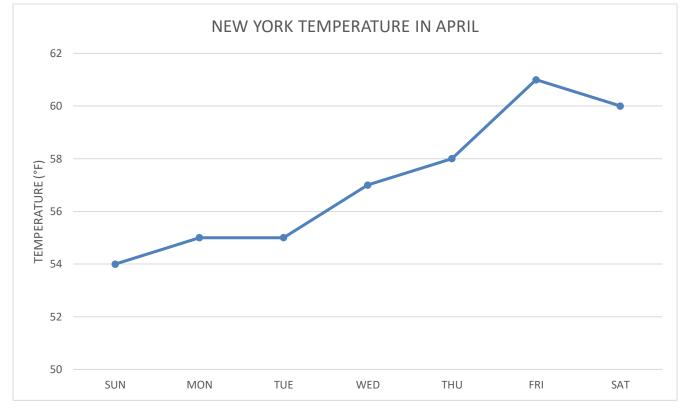
Name



LINE GRAPH WORKSHEET 4A TEMPERATURE


Tyger Salamander took the temperature every day in New York in April for a week.



Answer the following questions about the weather in New York.

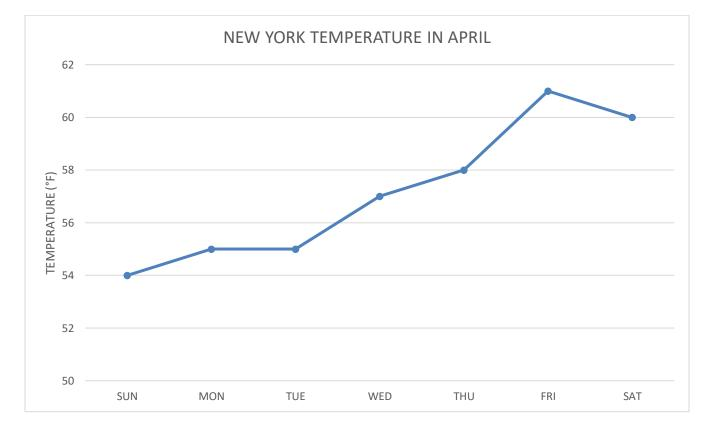
- 1) Which day had the highest recorded temperature?
- 2) How much warmer was Thursday than Sunday?
- 3) How much colder was Tuesday than Saturday?
- 4) Which two consecutive days saw the biggest temperature rise?
- 5) Answer true, false or can't tell to each of the statements below:

a)	Each day during the week was warmer than the day before.	
b)	The first half of the week was cooler than the last half of the	
	week.	
c)	The difference between the warmest and coldest day was 7°F.	
d)	Monday was a wetter day than Sunday.	






LINE GRAPH WORKSHEET 4A TEMPERATURE ANSWERS



Answer the following questions about the weather in New York.

- 1) Which day had the highest recorded temperature? Friday
- 2) How much warmer was Thursday than Sunday? <u>4°F</u>
- 3) How much colder was Tuesday than Saturday? <u>5°F</u>
- 4) Which two consecutive days saw the biggest temperature rise? Thursday to Friday
- 5) Answer true, false or can't tell to each of the statements below:

a)	Each day during the week was warmer than the day before.	<u>false</u>
b)	The first half of the week was cooler than the last half of the week.	<u>true</u>
c)	The difference between the warmest and coldest day was 7°F.	<u>true</u>
d)	Monday was a wetter day than Sunday.	<u>can't tell</u>



Name



